

### August 18, 2023

### **BSE Limited**

25<sup>th</sup> Floor, P J Towers, Dalal Street, Fort, Mumbai- 400 001 Scrip Code: 531637

Dear Sirs,

### Sub.: Investor Presentation on Financial Performance of the Company

Pursuant to Regulation 30 of the Securities and Exchange Board of India (Listing Obligations and Disclosure Requirements) Regulations, 2015, please find enclosed Investor Presentation on Unaudited Financial Results (Standalone and Consolidated) of the Company for the quarter ended June 30, 2023.

This is for your information and dissemination on your website.

Thanking You,

Yours Faithfully,
For Praveg Limited

(Formerly known as Praveg Communications (India) Limited)

### **Mukesh Chaudhary**

Company Secretary & Compliance Officer

Encl. : As Above







This presentation or any other documentation or information (or any part thereof) delivered or supplied should not be deemed to constitute prospectus or placement memorandum or an offer to acquire any securities. No representation or warranty, express or implied is made as to, and no reliance should be placed on, the fairness, accuracy, completeness or correctness of such information or opinions contained herein. The information contained in this presentation is only current as of its date.

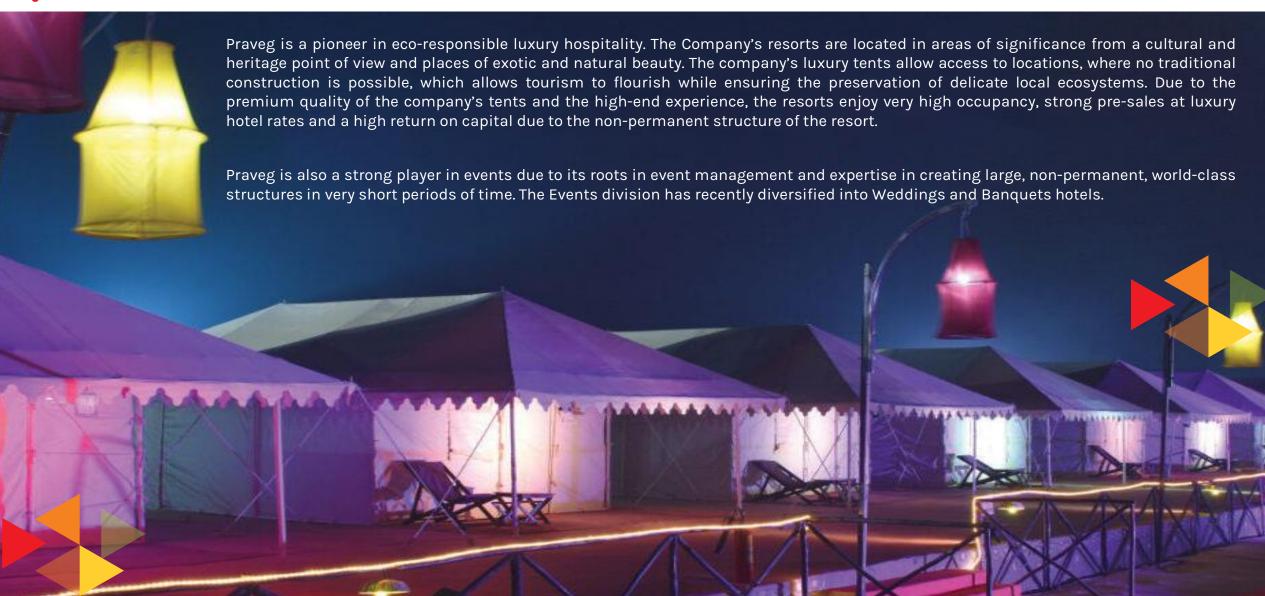
This presentation contains statements that contain "forward looking statements" including, but without limitation, statements relating to the implementation of strategic initiatives, and other statements relating Praveg Limited future business developments and economic performance. While these forward looking statements indicate our assessment and future expectations concerning the development of our business, a number of risks, uncertainties and other unknown factors could cause actual developments and results to differ materially from our expectations. These factors include, but are not limited to, general market, macro economic, governmental and regulatory trends, movements in currency exchange and interest rates, competitive pressures, technological developments, changes in the financial conditions of third parties dealing with us, legislative developments, and other key factors that could affect our business and financial performance. We undertakes no obligation to publicly revise any forward looking statements to reflect future likely events or circumstances.

This presentation cannot be copied and disseminated in any manner. No person is authorized to give any information or to make any representation not contained in and not consistent with this presentation and, if given or made, such information or representation must not be relied upon as having been authorized by or on behalf of the company. The Company or its Book Running Lead Manager will not be in any way responsible for any action taken based on such statements and undertakes no obligation to publicly update these forward-looking statements to reflect subsequent events or circumstances.



# Praveg @ Glance







# **Key Facts & Figures**







# **Our Journey**



- Achieved a place in the Limca Book of Records for creating largest temporary stage & backdrop in Khel Mahakumbh
- Successfully organized Glorious Gujarat in the USA, a mega event attended by more than 15000 visitors
- Ventured into **Hospitality Sector** with White Rann Resort. Rann Utsav- A luxurious property with 76 rooms and top-notch amenities
- Successfully organized Glorious India Expo in the USA, a large-scale event attended by over 20.000 visitors
- o Establishment of Tent City Narmada near Statue of Unity - A plushproperty with 200 rooms, conference halls and modern amenities

o Listing on BSE

- o Launch of Real **Estate Marketing** Division
- o Commencement of Skill Development **Training Division**

- Awarded with Adalaj Stepwell Project
- Obtained license from the Ministry of Information and Broadcasting for a satellite TV channel
- Selected as an agency for establishment of Varanasi Tent City
- Acquisition of land at 4 locations (Jawai, Velavadar, Dholavira. Ranthambore & Udaipur) for development of highend Hospitality **Projects**

- Awarded with workorder for **Development of Tent** city at Light House Beach, Daman
- Awarded with workorder for Development of Tent city at Jampore Beach, Daman
- Awarded with workorder for Development of Tent city at Chakratirth Beach, Diu
- Awarded for Development, Operation, Maintenance and Management of Tent City at Ghoghla Beach, Diu.
- o Establishment of Tent City Varanasi, a luxurious tented resort, beautifully located right on the banks of holy Ganga River.

- Operations at Tent City in Light House Beach, Daman, Commenced from May, 2023
- o Company is coming up with a luxury 5star hotel in the world heritage city of Ahmedabad.
- o Company signed a Letter of Intent for a project near the **UNESCO World** Heritage Site of Dholavira.

2005-2010

Establishment of

Communications Pvt.

Medal and 1st prize for

Gujarat Pavilion at IITF

Ahmedabad Pavilion

World Expo 2010, China

(AMC) at Shanghai

Awarded with a Gold

Special Mention for

Praveg

Itd.

2013-2015

2017-2018

2019-2021

2022

2023


2024



# **BODs & KMPs**


















# **Strong Client Base** (Government Sector)



































































# **Strong Client Base** (Government Sector)

























































# **Strong Client Base** (Private Sector)

















































# **Praveg Skill Development Foundation**



Praveg Skill Development Foundation is a non-profit focused on promoting skill development and employment in India through innovative skill development programs and engagement in policy development. By leveraging technology and innovation, the Foundation is helping people acquire new skills and increase their employability, contributing to the country's economic growth.



**Art & Crafts Community Empowerment** 



**Skill Development Trainings** 

### **CSR Projects List FY23**



Skill Development Training for Promotion of Kutch as a Tourist Destination



Soft Skill and Grooming Training for **Hospitality Personnel** 



Training on Business Skills for Artisans



Workshop for Promotion of Kutchi Folk Dance

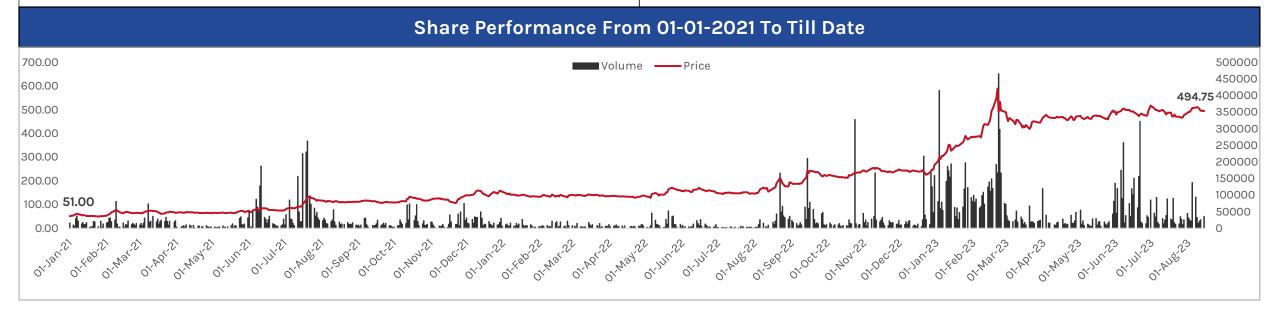





## **Stock Data**



BSE: 531637   ISIN: INE722B01019		As on 14-08-2023	Share Holding Pattern	As on 30-06-2023	
Share Price (₹)	494.75				
Market Capitalization (₹ Cr)	1,089.54			Promoter & Promoter Group	
No. of Shares Outstanding	2,20,94,055		42.63 57.37	Non Institutional Investor	
Face Value (₹)	10				
52 week High-Low (₹)	612.00 - 137.95				





# **Business Overview**

## **Business Verticals**





Previous (14) Next

# Tourism & Hospitality – White Rann Resort







White Rann Resort is the luxurious tent and bhunga operations at Dhordo, Kutch in association with Gujarat Tourism for an internationally-acclaimed Rann Utsav Festival. The facility, spanning over 40,000 Sqm, houses luxurious swiss tents and bhungas and offers exquisite hospitality The Resort has been conferred "Deluxe" status by the Ministry of Tourism, Government of India.









### Best Eco Resort - Runner Up in Gujarat Travel & Tourism Excellence Awards in 2019



Since 2015



Spread across 40,000 Sqm



76 Rooms



50,000+ **Guest Served** Since Inception



₹9,880 Average Price





# Tourism & Hospitality – Tent City Narmada






Tent City Narmada near Statue of Unity, Ekta Nagar (Kevadia) is operated and managed by Praveg successfully since 2018 in association with Gujarat Tourism. The facility offers an assorted range of luxurious tented accommodation to the Statue of Unity tourists with unmatched hospitality.















### Best Eco Resort-Runner Up in Gujarat Travel & Tourism Excellence Awards in 2021



Since 2018



Spread across 65,000 Sqm



**Tents** 200



**Guest Served** Since Inception 1,10,000+



Average Price ₹ 8,421



Well-equipped **Conference Halls** 



**Events Arranges** 2015



# Tourism & Hospitality – Tent City Varanasi





Tent City Varanasi is a luxurious tented resort on the bank of holy Ganga River in Varanasi. The Resort is operational from 15th January 2023, it offers panoramic views of the serene ghats, temples and historic palaces with steps. The river facing resort aptly capture the true essence of Varanasi.











Since 2023



Spread across 2,00,000 Sqm



Tents 140



Well-equipped **Conference Halls** 



**Average Price** ₹ 11,880



**Guest Served** Since Inception 15,000+



# Tourism & Hospitality - Beach Resort, Light House, Daman







Praveg Beach Resort, a seaside resort with panoramic sea views at the Lighthouse Beach and Jampore Beach in Daman. Praveg Beach Resort – Lighthouse Beach offers 33 independent luxury cottages with rich interiors, top-notch amenities and breathtaking panoramic sea-views. Praveg Beach Resort - Jampore Beach houses 28 luxurious Cottages with refreshing interior and 7 Machans Cottages that rise 8 feet above the ground overlooking the sea.











Since 2023



Spread across 10,000 Sqm



Tents 33



Well-equipped **Conference Halls** 



**Average Price** ₹ 9,200



**Guest Served** Since Inception 4,600+





## **Exhibitions & Events**

















## **EXHIBITIONS** & EVENTS

Praveg's core competence is in Exhibition and Event Management. Exhibitions are regularly organized by Praveg, nationally and internationally, and the portfolio includes projects in the USA, China, South Korea, Africa, Europe and in the Middle East. Praveg has organized many State events on turnkey basis to the fullest satisfaction of its clients.



1,000+ **Events** 



2,000+ Exhibition



20+

Years



## **Achievements In Exhibitions & Events**





Finds a mention in the Limca **Book of Records 2014** having designed the longest backdrop; largest multi-level temporary stage and the largest ball created out of 6400 nursery balls during Khel Mahakumbh held in South **Gujarat University, Surat.** 



**Pavilion for Gujarat Tourism** Second Best Innovative Stall in **VGGTS 2017** 

**Pavilion for Gujarat Tourism** Adjudged The Best Stall at STONA 2014 and MINING MAZMA 2013. held in Bangalore

More than 20 awards for Gujarat Tourism Pavilions at various exhibitions across the country

**Pavilion of Gujarat Maritime Board** 

Adjudged The Best Stall of VGGTS 2013

Special Mention for Ahmedabad Pavilion (AMC) at Shanghai World Expo 2010, China

Award winning tableaus presented in Republic Day celebrations for **GSPC** 

Pavilion on Life of Swami Vivekananda

Adjudged The Second Best Stall of **VGGTS 2013** 

1st Prize with Gold Medal for **Gujarat Pavilion at IITF 2008** 

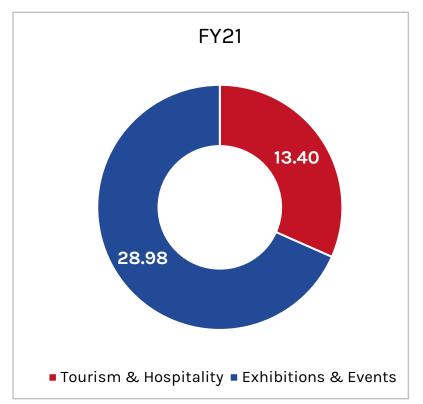




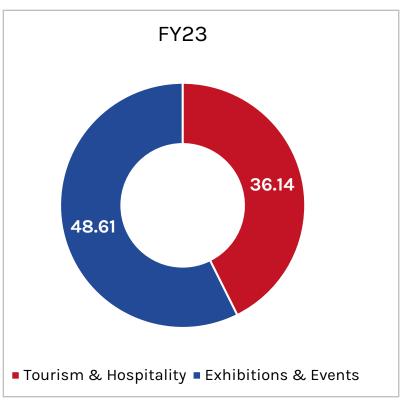
# Business Vertical Wise Revenue Breakups







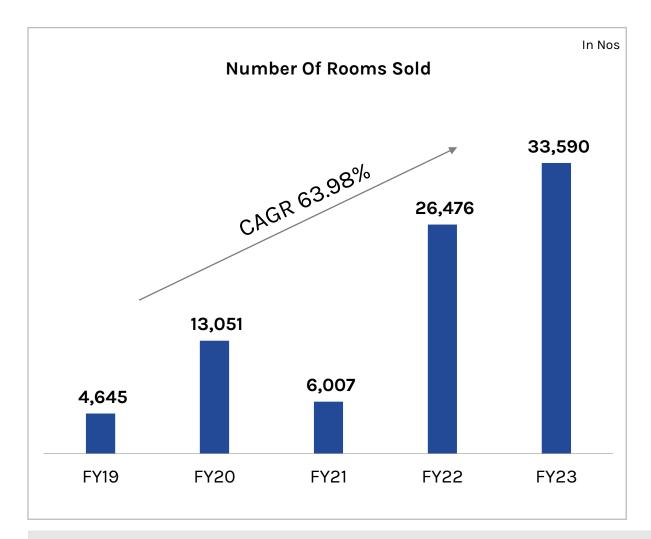


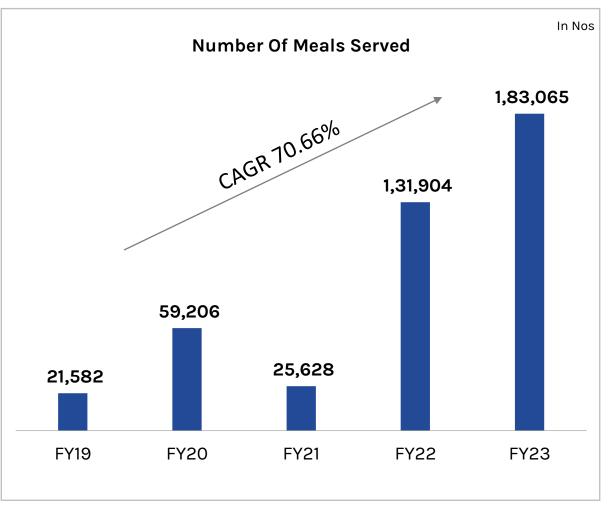


Increasing Revenue from Tourism & Hospitality Segment is improving Profitability

# **Business Insights**







Continues growth in Hospitality Segment except in FY21 due to COVID-19

# **Upcoming Resort Projects**



### **Upcoming 100+ New Rooms At Four Ppp Projects**




Adalaj Stepwell,

Adalai



95 **Tents** 

Gandhinagar 10 Underwater Rooms



50 **Tents** 

### Praveg Is Developing Own 10 New Resorts In Gujarat & Rajasthan



- 1. Jawai
- 2. Ranthambore
- 3. Udaipur
- 4. Kumbhalgarh



- 1. Velavadar
- 2. Dholavira
- 3. Ahmedabad
- 4. Kevadia
- 5. SasanGir
- 6. Shivrajpur Beach







# **Growing Strength To Strength**





Vision 2025

Rooms **1,000 +** Resort Locations 25+

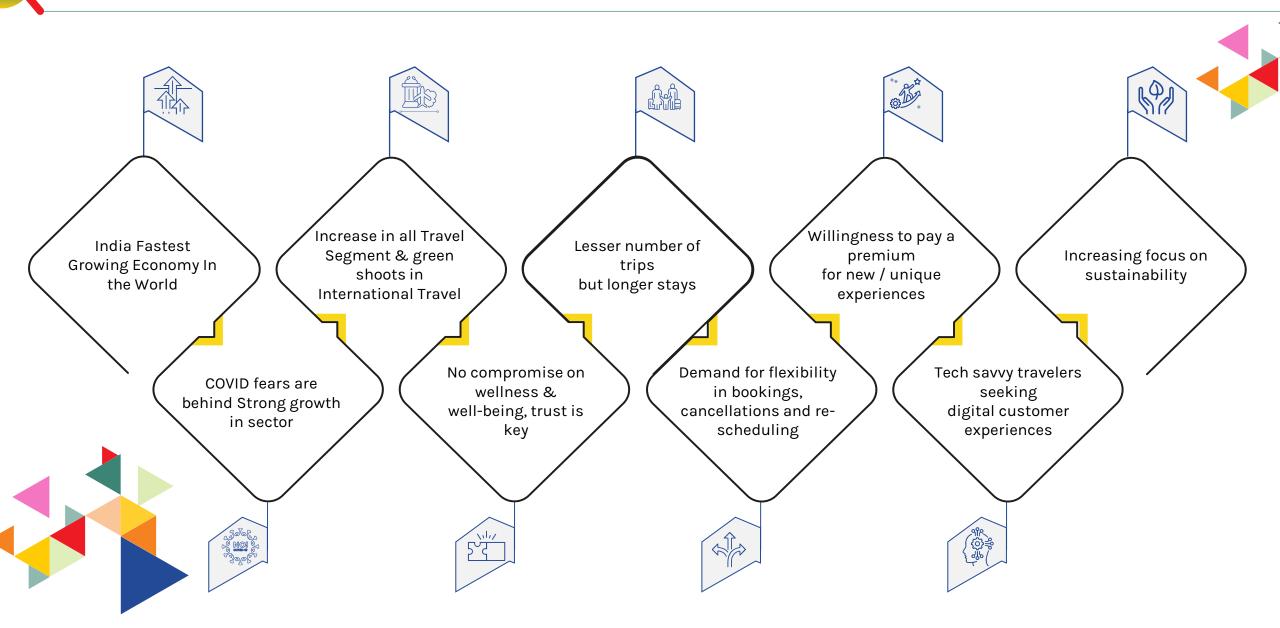






## **New Travel Trends**







# **Industry Growth Drivers**

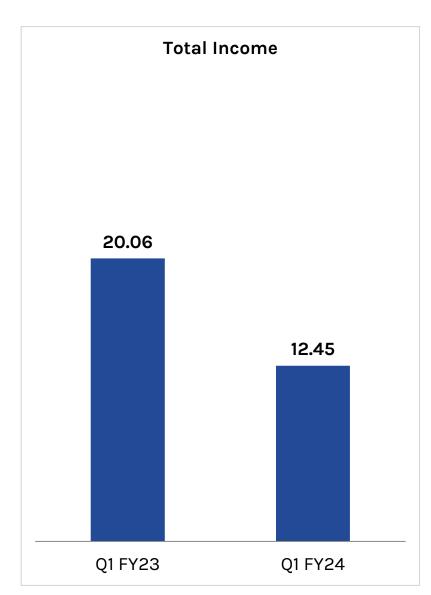


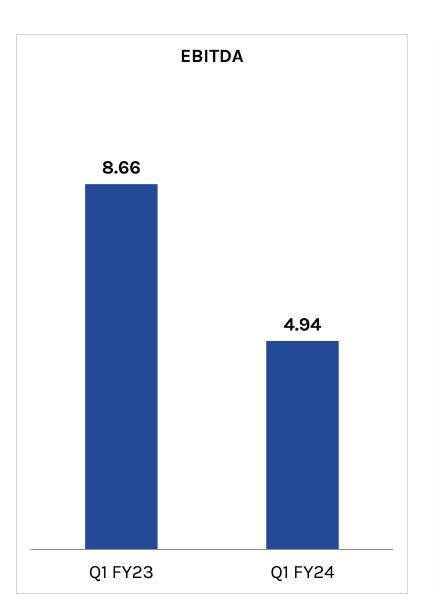


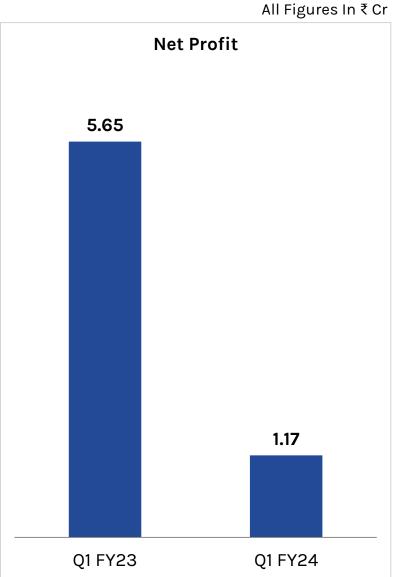


# **Quarterly Performance Highlights YoY**











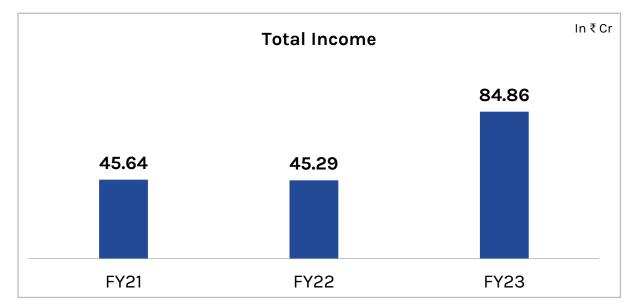
# Q1 FY24 & FY23 Performance

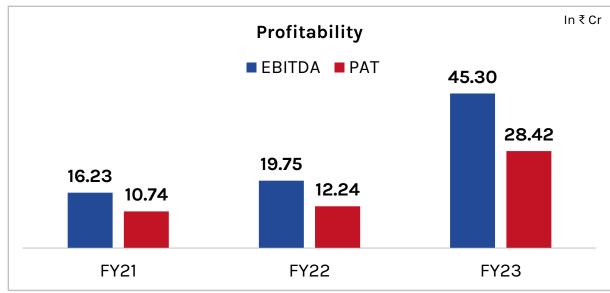


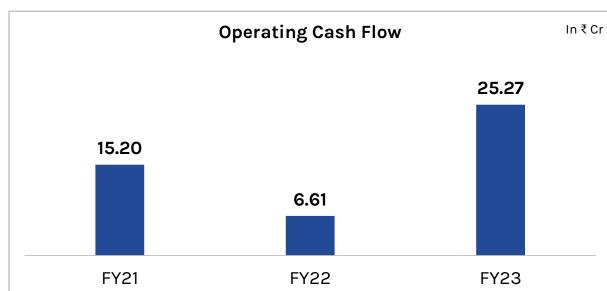
								In₹C
Particulars	Consolidated		Standalone		Consolidated		Standalone	
	Q1 FY24	Q1 FY23	Q1 FY24	Q1 FY23	FY23	FY22	FY23	FY22
Net Sales	11.97	20.05	11.97	20.05	84.48	45.25	84.38	44.99
Other Income	0.48	0.01	0.48	0.01	0.38	0.04	0.38	0.04
Total Income	12.45	20.06	12.45	20.06	84.86	45.29	84.76	45.03
Expenses								
Event & Site Expenses	4.83	9.49	4.83	9.49	28.98	17.75	28.95	17.64
Employee Benefit Expenses	1.81	1.36	1.81	1.36	6.64	4.77	6.64	4.77
Other Expenses	0.87	0.55	0.87	0.55	3.94	3.02	3.92	2.88
Total Expenditure	7.50	11.40	7.50	11.40	39.56	25.53	39.51	25.29
EBIDTA	4.94	8.66	4.94	8.66	45.30	19.76	45.24	19.74
EBIDTA(%)	39.70%	43.15%	39.70%	43.15%	53.38%	43.61%	53.62%	43.88%
Interest	0.06	0.12	0.06	0.12	0.69	0.50	0.69	0.50
Depreciation	3.24	0.97	3.24	0.97	6.09	2.68	6.09	2.68
PBT	1.64	7.56	1.64	7.56	38.52	16.58	38.47	16.56
TAX Expense (Including Deferred Tax)	0.47	1.91	0.47	1.91	10.09	4.34	10.09	4.34
PAT	1.17	5.65	1.17	5.65	28.43	12.24	28.38	12.23
Other Comprehensive Income	0.00	0.00	0.00	0.00	-0.02	0.00	-0.02	0.00
Reported Net Profit	1.17	5.65	1.17	5.65	28.42	12.24	28.36	12.23
NPM(%)	9.38%	28.18%	9.38%	28.18%	33.51%	27.03%	33.63%	27.17%
EPS (₹)	0.53	3.06	0.53	3.06	14.78	6.61	14.75	6.61

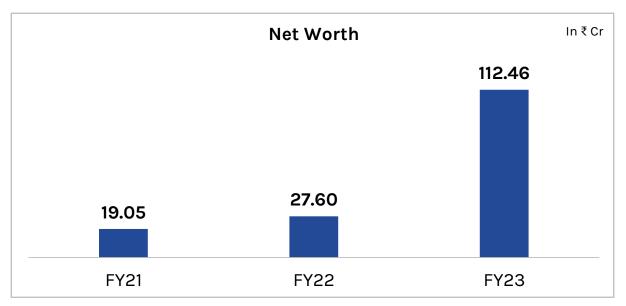
# **Consolidated Key Financial Highlights**







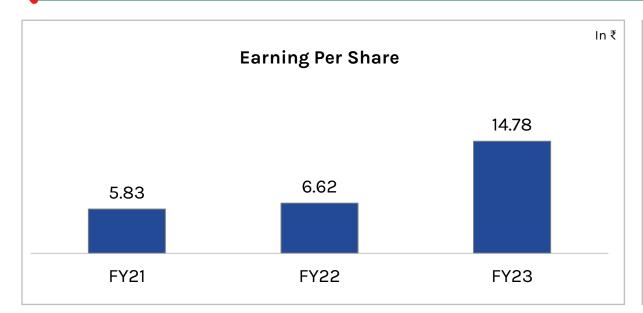


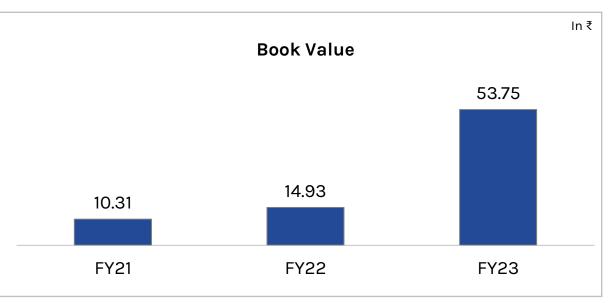


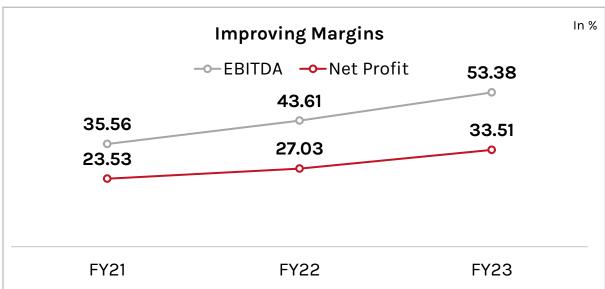


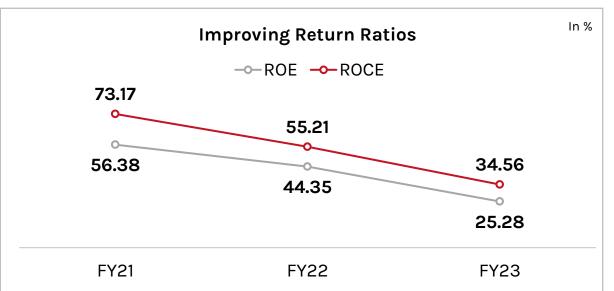
# **Consolidated Key Ratios**







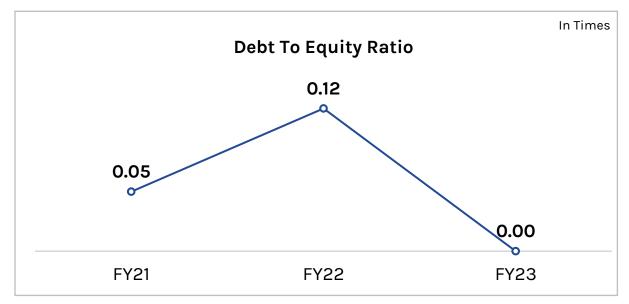


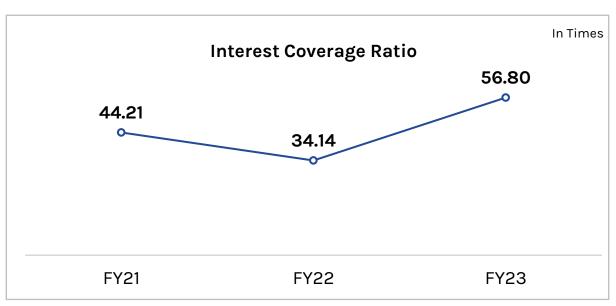


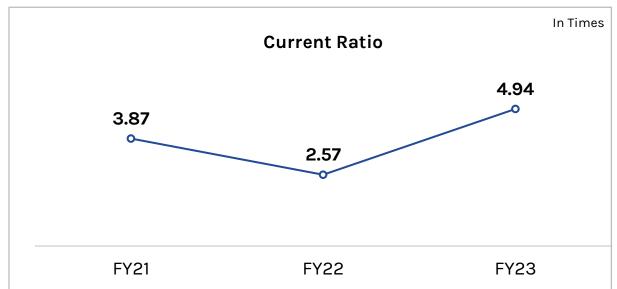


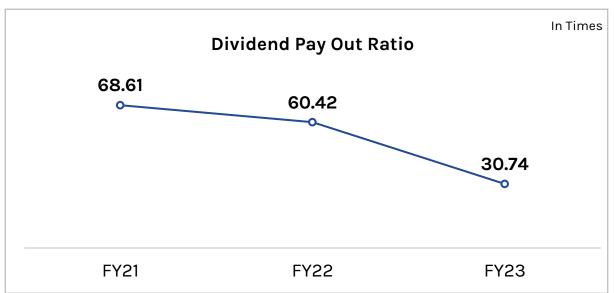
# **Consolidated Key Ratios**















# **Consolidated Profit & Loss Statement**



			In C Cr
Particulars Particulars	FY21	FY22	FY23
Revenues	45.31	45.25	84.48
Other Income	0.33	0.04	0.38
Total Income	45.64	45.29	84.86
Event & Site Expenses	22.56	17.75	28.98
Employee costs	3.78	4.77	6.64
Other expenses	3.07	3.02	3.94
Total Expenditure	29.41	25.54	39.56
EBITDA	16.23	19.75	45.30
Finance Costs	0.33	0.50	0.69
Depreciation	1.64	2.68	6.09
PBT	14.26	16.57	38.52
Tax	3.52	4.33	10.09
PAT	10.74	12.24	28.43
Total Comprehensive Income	10.78	12.24	28.42





# **Consolidated Balance Sheet**



Equities & Liabilities	FY21	FY22	FY23
Equity	18.48	18.48	20.92
Reserves	0.57	9.12	91.54
Non Controlling Interests	0.00	0.00	
Net Worth	19.05	27.60	112.46
Non Current Liabilities			
Non Current Borrowings	0.16	0.31	0.05
Lease Liabilities	2.21	1.44	0.58
Long Term Provision	0.21	0.26	0.40
Total Non Current Liabilities	2.58	2.01	1.03
Current Liabilities			
Current Borrowings	0.73	3.01	0.37
Lease Liabilities	0.69	0.78	0.85
Trade Payables	2.77	2.85	6.45
Current Tax Liabilities (Net)	0.00	0.00	0.77
Short Term Provisions	0.83	0.79	0.97
Other Current Liabilities	0.33	0.84	2.71
Total Current Liabilities	5.35	8.27	12.13
Total Liabilities	26.98	37.88	125.61

Assets	FY21	FY22	FY23
Non Current Assets			
Fixed assets	5.40	10.34	42.14
Non Current Investments	0.09	0.09	0.10
Other Non Current Financial Assets	0.34	0.34	0.39
Deferred Tax Assets (Net)	0.46	0.44	0.13
Other Non Current Assets	0.00	5.43	23.03
Total Non Current Assets	6.29	16.64	65.79
Current Assets			
Inventories	4.29	4.43	11.74
Trade receivables	5.81	13.69	16.28
Cash & Bank Balance	9.19	0.44	22.62
Other Current Financial Assets	0.27	1.05	1.50
Current Tax Assets (Net)	0.09	0.08	0.06
Other Current Assets	1.04	1.55	7.62
Total Current Assets	20.69	21.24	59.82
Total Assets	26.98	37.88	125.61







# Standalone Profit & Loss Statement



			III CI
Particulars Particulars	FY21	FY22	FY23
Revenues	45.27	44.99	84.38
Other Income	0.43	0.04	0.38
Total Income	45.70	45.03	84.76
Event & Site Expenses	22.57	17.64	28.95
Employee costs	3.77	4.77	6.64
Other expenses	3.06	2.88	3.92
Total Expenditure	29.40	25.29	39.51
EBITDA	16.30	19.74	45.24
Finance Costs	0.33	0.50	0.69
Depreciation	1.64	2.68	6.09
PBT	14.32	16.56	38.47
Tax	3.52	4.34	10.09
Reported Net Profit	10.80	12.23	28.38







# **Standalone Balance Sheet**



Equities & Liabilities	FY21	FY22	FY23
Equity	18.48	18.48	20.92
Reserves	0.67	9.20	91.57
Net Worth	19.16	27.69	112.49
Non Current Liabilities			
Long Term Borrowing	0.16	0.31	0.05
Deferred Tax Liabilities	-0.46	-0.44	-0.13
Other Long Terms Liabilities	2.22	1.44	0.58
Long-term Provision	0.21	0.26	0.40
<b>Total Non Current Liabilities</b>	2.12	1.57	0.89
Current Liabilities			
Short Term Borrowings	0.72	2.98	0.34
Trade Payables	2.77	2.86	6.45
Other Current Financial Liabilities	0.69	1.00	1.21
Other Current Liabilities	0.33	0.62	3.13
Short Term Provision	0.83	0.80	0.97
Total Current Liabilities	5.34	8.25	12.10
Total Liabilities	26.62	37.51	125.48

Assets	FY21	FY22	FY23
Non Current Assets			
Fixed Assets	5.40	10.60	41.47
Non-current Investments	0.21	0.21	0.22
Other Non Current Financial Assets	0.33	0.33	0.39
Other Non Current Assets	0.00	5.24	23.03
Total Non Current Assets	5.94	16.38	65.11
Current Assets			
Inventories	4.29	4.43	11.74
Trade Receivables	5.81	13.69	16.28
Cash & Bank Balance	9.16	0.37	22.49
Other Current Financial Assets	0.29	1.01	2.27
Current Tax Assets (Net)	0.09	0.08	0.06
Other Current Assets	1.04	1.55	7.54
Total Current Assets	20.68	21.13	60.37
Total Assets	26.62	37.51	125.48





## **PRAVEG**

Accelerating ideas

214 Athena Avenue, Behind Jaguar Showroom, S. G Highway, Gota, Ahmedabad – 382 481.

Email: info@praveg.com

Phone: +91-79-27496737, 27494266

Website: www.praveg.com



713-B, Lodha Supremus II,

Wagle Estate, Thane West – 400 604.

Email: info@kirinadvisors.com

Phone: 022 4100 2455

Website: www.kirinadvisors.com

# THANK YOU

